

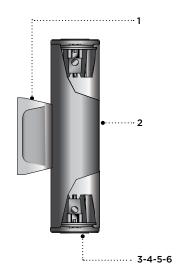
OPTION

OPTION

GUANTITY: _____ PROJECT: ____

OPTION

OPTION



TYPE: _

CATALOG NUMBER:

FIXTURE

WATTAGE

VOLTAGE

 Cast aluminum driver housing, includes galvanized steel wall mount pressure plate.

FINISH

- **2-** Extruded aluminum cylindrical housing.
- **3-** Sealed cast aluminum up/down light assembly.
- 4- Sealed cast aluminum lens frame.
- 5- Clear tempered glass lens.
- 6- Faceted specular aluminum reflector.

All stainless steel hardware.



MATERIALS

Syrios LED is made of corrosion resistant 356 aluminum alloy with a copper (CU) content of less than 0.1%.

The main housing is made of seamless extruded aluminum, with an integrally sealed LED light module designed for optimal heat dissipation, and lighting performance.

Syrios LED SY302 series is standard with $26^{\rm e}$ optics. See options section for alternate selection.

ELECTRICAL

DRIVER Standard 0-10V dimmable LED driver is 120/277V multi volt

(50-60HZ) with operating temperatures of -30°C/-22°F

to $60^{\circ}\text{C}/140^{\circ}\text{F}.$ Output over voltage. Output over current and output

short circuit protection with auto-recovery.

LED Standard 4000K LED engine included. Optional 3000K,

3500K & 5000K. Removable modular LED platform.

LIFE

54,000hrs $L_{75}B_{50}$ (based on IESNA TM-21 Test Method and LM-80 data). 68,000hrs $L_{70}B_{50}$ (calculated projection from LM-80 data).

FINISH

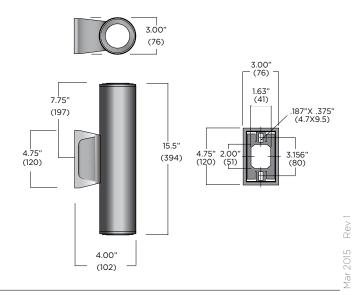
Five-stage preparation process including preheating of cast aluminum parts for air extraction, and an environmentally friendly alloy sealant. Polyester powder coating is applied through an electrostatic process and oven cured for long term finish.

MOUNTING

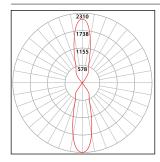
The mounting plate is designed to fit on a 2X4" (51x102) rectangular electrical box using 3.156" (80) C/C mounting holes. Optional trimming plate for octagonal jbox (option MT4).

CERTIFICATION

Tested to UL1598 and CSA 22.2 #250. ETL listed wet location. Rated IP66. CE Certification on request.



LUMINIS.COM



Descriptive Information

SY302-L2W11r0 Total Lms: 1945 Lumens Total Input Watts: 24.2 W Source: LED Efficacy: 80.37 Lumens/Watt BUG: B1-U4-G0 CCT/CRI: 4000K/80 Maximum Candela: 2310 @ 0 deg

Please visit our web site www.luminis.com for complete I.E.S. formatted download data.

LUMINAIRE SELECTION

MODEL#	LED LIGHT SELECTION						FINISH
							STANDARD COLORS
□ SY302	SUFFIX L2W11r0	1NPUT WATTS 24W	DELIVERED LUMENS 1945	CRI 80	ССТ °К 4000К	□ 120V □ 277V	□ WHT Snow white □ BKT Jet black □ BZT Bronze □ MST Matte silver □ GRT Titanium gray □ DGT Gun metal □ CHT Champagne (Refer to color chart) OPTIONAL COLORS □ CS Custom color □ RAL RAL# color □ SS3 #316 Stainless steel body

.

OPTIONS						
ELECTRICA	AL .	LIGHT & OPTICS				
□ FS □ DS	Fuse Dual circuit switching (independent uplight & downlight control)	Alternate CCT °K LED (LCF: Lumen conversion factor) 2 K3 3000K CCT 90 CRI (LCF: 0.78) 2 K35 3500K CCT 80 CRI (LCF: 0.983) 2 K5 5000K CCT 80 CRI (LCF: 1.01) RGBW RGBW color changing with DMX512 ready				
MOUNTING		RGBW2 RGBW color changing for uplight & downlight with DMX512 ready Alternate reflector optics (26° Standard reflector) Reflector/spread lens combinations can be selected independently for up/down light. Select both reflector type by adding U & D				
□ SWK □ MT4	Adaptor box for surface 3/4" conduit feed Trimming plate for octagonal box					
COLOR FIL	TER	to the suffix. (i.e. R40U-R26D is 40° up and 26° down) R40 40° flood optic				
	t color filter add U & D to suffix. (i.e. R3U-G3D is red filter & green filter downlight, B3U-B3D is blue filter uplight & blue wnlight) Red color filter Green color filter Blue color filter	☐ LSL Linear spread lens ☐ LSL2 Linear spread lens for uplight & downlight				

